# **TOSHIBA**

# **W17 Series**

28W1763DG

EAN: 5055862312971





















would normally expect to hear in a from one single remote control thanks and image settings onto a USB, so that see and believe in the on-screen movie theatre. Enjoy authentic- to HDMI™ CEC technology. sounding dialogue and hear more of the on-screen action thanks to Dolby Audio™.

Experience the kind of audio that you Control all your HD devices and TV Save your favourite channels, sound To watch TV in HD picture quality is to

they can be transferred quickly onto action. Catch additional detail in every your new Toshiba TV.

scene for a more authentic viewer experience.








#### **HIGHLIGHTS**

- > HD (High Definition) Ready
- 3x HDMI™, 2x USB, 1x Scart
- Dolby Audio™
- () Eco Friendly Mode

#### CONNECTIONS

#### SIZE





#### DISPLAY

Screen Size (inch / cm) Panel Type Resolution 28" / 71cm E-LED

HDReady (1366 x 768)

#### SOUND

Sound Modes

DTS

Equalizer

Dolby Audio<sup>™</sup>
Audio Output Power (RMS)
Speaker Type
Internal Subwoofer

Yes 2x6W

Downfiring Speaker

No

Music, Movie, Speech, Classic, Flat, User

DTSTM HD + DTSTM TruSurround

5 Band

# MAIN FEATURES

Smart TV No Total Picture Quality 300

# VIDEO

Wide Color Gamut No HDR No

Picture Modes Dynamic, Game, Sports, Cinema, Natural, User

#### TUNER / BROADCASTING

HEVC (H.265) Decoder Yes

Tuner Type HD DVB-T2/C/S2
Dual Tuner No

 Electronic Program Guide (EPG)
 Yes

 Auto Search
 Yes

 Program Storage Capacity (Analog)
 200

 Program Storage Capacity (Digital S/S2)
 7000

 Program Storage Capacity (Digital T/T2/C)
 800

# CONNECTIONS

CI+ Yes 2x HDMI™ 1.4 HDMI™ USB 1x USB2.0 Component (YPbPr) in via VGA Composite Video/Audio in Yes Scart Ethernet No Headphone Out Yes Antenna Input Yes VGA (PC in - D-Sub15) Yes

# POWER / ENERGY

Energy Class (ErP Rank) A+
Stand-By Energy Consumption (Average) 0,5W
SDR on mode energy consumption (kWh / 1000h) 25W

Working Voltage - Frequency 220-240VAC 50Hz

Luminance % 72%

#### **ACCESSORIES**

Remote Control Yes
Remote Control Battery Yes
Quick Start Guide Yes
Small Remote Control No

# MECHANICAL

 Boxed dimensions (mm)
 128 x 850 x 465

 Dimensions with stand (mm)
 183 x 640 x 416

 Dimensions without Stand (mm)
 65 x 640 x 387

 Gross Weight (kg)
 7,5

 Net Weight (kg)
 4,9

 VESA (Wall mount) WxH
 100 x 100