# **TOSHIBA**

## **W17 Series**

28W1763DG

EAN: 5055862312971





















would normally expect to hear in a from one single remote control thanks and image settings onto a USB, so that see and believe in the on-screen movie theatre. Enjoy authentic- to HDMI™ CEC technology. sounding dialogue and hear more of the on-screen action thanks to Dolby Audio™.

Experience the kind of audio that you Control all your HD devices and TV Save your favourite channels, sound To watch TV in HD picture quality is to

they can be transferred quickly onto action. Catch additional detail in every your new Toshiba TV.

scene for a more authentic viewer experience.








## **HIGHLIGHTS**

- > HD (High Definition) Ready
- 3x HDMI™, 2x USB, 1x Scart
- Dolby Audio™
- () Eco Friendly Mode

## CONNECTIONS

### SIZE





#### **DISPLAY**

Screen Size (inch / cm) Panel Type Resolution

28" / 71cm E-LED

Yes

HDReady (1366 x 768)

## SOUND

Dolby Audio $^{\rm TM}$ Audio Output Power (RMS) Speaker Type Internal Subwoofer

2x6W Downfiring Speaker

Nο

Music, Movie, Speech, Classic, Flat, User

Sound Modes DTSTM HD + DTSTM TruSurround DTS

5 Band

Equalizer

## **MAIN FEATURES**

Smart TV No Total Picture Quality 300

## VIDEO

Wide Color Gamut HDRv

Picture Modes Dynamic, Game, Sports, Cinema, Natural, User

## **TUNER / BROADCASTING**

HEVC (H.265) Decoder Yes

HD DVB-T2/C/S2 Tuner Type **Dual Tuner** No

Electronic Program Guide (EPG) Yes Auto Search Yes Program Storage Capacity (Analog) 200 Program Storage Capacity (Digital S/S2) 7000 Program Storage Capacity (Digital T/T2/C) 800

## CONNECTIONS

CI+ Yes 2x HDMI™ 1.4 HDMI™ USB 1x USB2.0 Component (YPbPr) in via VGA Composite Video/Audio in Yes Scart Ethernet No Headphone Out Yes Antenna Input Yes VGA (PC in - D-Sub15) Yes

## POWER / ENERGY

SDR Energy efficiency class Stand-By Energy Consumption (Average) 0.5W SDR on mode energy consumption (kWh / 1000h) 25W

220-240VAC 50Hz Working Voltage - Frequency

Luminance % 72%

## **ACCESSORIES**

Remote Control Yes Remote Control Battery Yes Quick Start Guide Yes Small Remote Control No

## **MECHANICAL**

Boxed dimensions (mm) 128 x 850 x 465 Dimensions with stand (mm) 183 x 640 x 416 65 x 640 x 387 Dimensions without Stand (mm) Gross Weight (kg) 7,5 Net Weight (kg) 4,9 VESA (Wall mount) WxH 100 x 100